
# PALETTI

PRECISE, LONG-LASTING, INDIVIDUALLY

# CONVEYOR TECHNOLOGY










#### Timing Belt Conveyor with outer casing

- according to machinery directive 2006 / 42 EG, appendix II B
- adjustable brackets
- · movable grip protection tunnel








#### **Timing Belt Conveyor**

The belt conveyor framework is constructed from the standard range of  ${\it Paletti}$  profiles. The conveyor belts are purchased to customer requirements

The conveyors have a selection of drive units available to suit most needs. Power is transferred by a gearbox, the conveyor belt is tensioned by two return units.











On request the drive unit may be relocated by a gearbox.

#### Automated conveyor discharge system










**Belt Conveyors** 






#### **Belt Conveyor**

The belt conveyor framework is constructed from the standard range of *Paletti* profiles. Wood or aluminum sheet is used to support the conveyor belt. The conveyor belts are purchased to customer requirements.

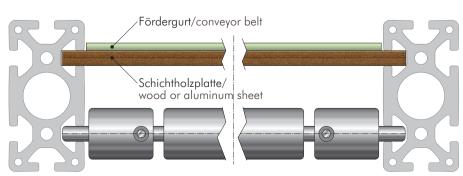
The drive rollers are ground to a conical finish.

The conveyors have a selection of drive units available to suit most needs. Power is transferred by a timing belt or by a drive chain. The conveyor belt is tensioned via two profile belt tensioners.

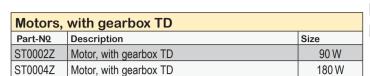








#### **Belt Conveyor Components**



Application: Drive motor for conveyor systems.

Technical Data: 3 phase motor with gearbox

**Output:** 90 W (ST0002Z)

180 W (ST0004Z)

PALETTI


Speed: 1350 Upm

Ratio: i = 50, other ratio upon request

**Protection:** IP 44

Torque: ST0002Z: 13 Nm (i = 50)

ST0004Z: 32 Nm (i = 50)



			R.
Conveyor Roller			4
Part-Nº	Description	Weight	65
ST1000N	Conveyor Roller		

**Application:** Conveyor roller for conveyor systems.

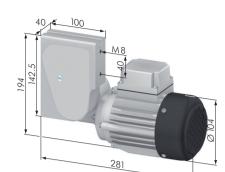
Material: aluminum, anodized, with a ground conical finish

> Price list is valid for conveyor rollers up to 300 mm. Prices for longer conveyor rollers on request.

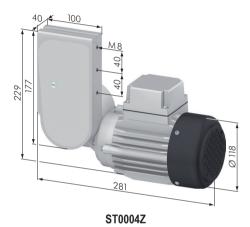
Supply: • 1x conveyor roller


1x fitting key 4 x 4 x 20, DIN 6885

• 1x compensating bearing



ST0002Z





**ST1000N** 

#### **Belt Conveyor Components**





R	Return Roller		
Pa	art-N <u>º</u>	Description	Weight
S	T1500N	Return Roller	

Application: Return roller for conveyor systems.

Material: aluminum, natural anodized, with a conical finish

Supply: • 1x return roller

· 2x compensating bearing

Price list is valid for conveyor rollers up to 300 mm. Prices for longer conveyor rollers upon request.





Idler Roller		
Part-Nº	Description	Weight
ST2000N	Idler Roller	

Application: Prevents the sagging of the conveyor belt.

Material: aluminum, natural anodized

• 1x idler roller Supply:

· 2x grooved bearing

• 2x axle journal; steel, zinc-plated

Acc.: • 2x SV2002V t-nut M 8 / ball-type, slide-in

> Price list is valid for conveyor rollers up to 300 mm. Prices for longer conveyor rollers on request.



The tensioning screw for the conveyor belt is situated behind the profile cap in the 25 bore of the profile.



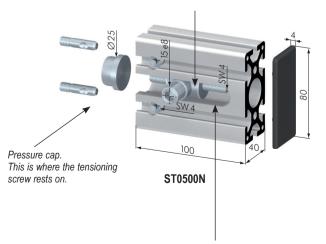
Conveyor Belt Tensioner				
Part-Nº	Description	Weight		
ST0500N	Conveyor Belt Tensioner	637 g		
Application: For tensioning conveyor belts with				

fastening kit and profile cap.

Material: casing: aluminum, natural anodized

> pressure cap: steel, zinc-plated tensioning screw: steel, zinc-plated central fastener 40 G: steel, zinc-plated

Technical Data: horizontal adjustment: 0 - 29 mm



Sliding roller attachment shaft.




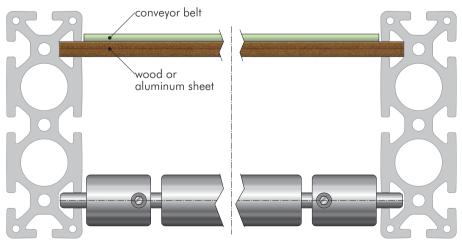


#### **Belt Conveyor With Drum Motor**

The belt conveyor framework is constructed from the standard range of *Paletti* profiles. Wood or aluminum sheet is used to support the conveyor belt. The conveyor belts are purchased to customer requirements. The drive rollers are ground to a conical finish.

A drum motor is used for the drive unit, so that power is transmitted directly to the conveyor belt which is tensioned by the non-powered return unit as well as by two idler rollers.





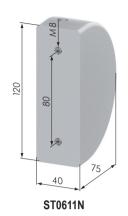
Superstructure of a belt conveyor with drum motor.

#### **Belt Conveyor DM Components**



Weight



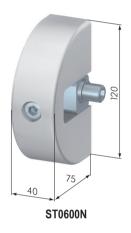


<b>40</b>	Drive Unit Admittance DM		
20	Part-Nº	Description	
	ST0610N	Drive Unit Admittance DM, left	

ST0611N Drive Unit Admittance DM, right

**Application:** For admitting of the drum motor.

Material: aluminum, natural anodized





Return Unit DM		
Part-Nº	Description	Weight
ST0600N	Return Unit DM	

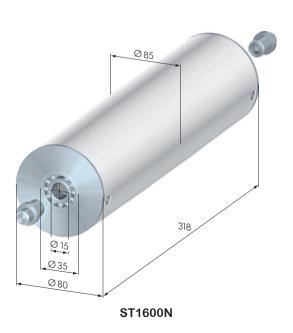
**Application:** For the admittance of the return roller Ø 85.

Material: aluminum, natural anodized

Supply: • 2x return unit

• 2x clamping block

• 2x cap head screw, DIN 912





Return Roller Ø 85		
Part-Nº	Description	Weight
ST1600N	Return Roller Ø 85	

**Application:** Return roller for belt conveyor systems with drum motor.

Material: aluminum, natural anodized; with a conical finish

**Supply:** • 1x return roller

• 2x compensating bearing, DIN 630

• 2x axle journal; steel, zinc-plated



with pneumatic positioner

PALETTI



#### **Driven Roller Conveyor**

with electronic positioning control


For driven roller conveyors, Paletti produces a specific profile, which consists of four individual profiles that when clipped together add up to a complete roller conveyor profile.

### $E_1 = L_a - 29.5$ $L_i = L_\alpha - 80$ Kettenantrieb Vorlauf/chain drive grüne Kunststoffleiste/green plastic guide Cettenantrieb Rücklauf/chain drive return =Außenbreite Rollenbahn/ outer conveyor dimension $E_1 {=}\, Einbaul{\mbox{\tt Binbaulange}}$ Rolle/length of an axle Li = Innenbreite Rollenbahn/ inner conveyor dimension

Superstructure of a driven roller conveyor. The rollers are powered by a drive chain.

#### **Non-Driven Conveyor**

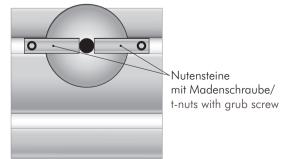
With the wide range of *Paletti* standard systems, in conjunction with some additional systems, any conveyor or transport job can be accomplished.



Superstructure of a non-driven roller conveyor. The fixation of the roller axle occurs via t-nuts with grub screw.







## 10 Roller Conveyor Profile, Fastening Sets, Protective Covers





40

Roller Conveyor Profile			
Part-Nº	Description	Weight	
SP0801N	Roller Conveyor Profile, natural	4,11 kg/m	
	Roller Conveyor Support Profile, natural	2,33 kg/m	
	Roller Conveyor Wall Profile, natural	0,39 kg/ <sub>m</sub>	
	Roller Conveyor Housing Profile, natural	0,66 kg/m	
	Roller Conveyor Cover Profile, natural	0,73 kg/m	

Application: Powered roller conveyor.

Material: aluminum, natural anodized





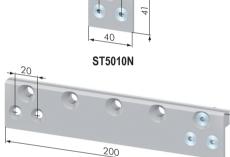
Roller Fastening Sets			
Part-Nº	Description	Weight	
ST5010N	Roller Fastening Set 40	47 g	
ST5012N	Roller Fastening Set 200	138 g	

Application: The roller fastening set is used to fasten the load-bearing

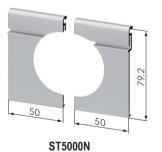
rollers onto the roller conveyor profile.

Material: aluminum, natural anodized

Supply: special t-nuts and screws



ST5012N





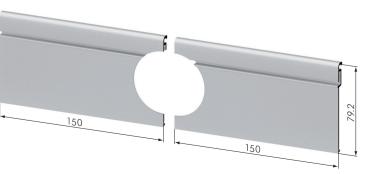
Roller Protective Covers			
Part-Nº	Description	Weight	
ST5000N	Roller Protective Cover 80 / 50	14,4 g	
ST5002N	Roller Protective Cover 80 / 150	118,5 g	

Application: For the protection of the conveyor chain drive from dirt and

dust.

Material: aluminum, natural anodized

**Supply:** One roller uses one left and one right cover.



ST5002N

# PALETTI







The roller conveyor profile comprises of four seperate profiles that when clipped together make one profile. The support profile forms the frame onto which all the other profiles are attached. Roller conveyors are quickly assembled using Paletti clip technology. They can also be quickly disassembled or changed even when they are part of a larger structure or machine installation.



The inside edge cover profile closes the chain drive and roller sprockets from conveyed products and also provides operator safety from moving parts. The profiles use the same clip technology as the other profiles. The protective cover set 80 / 50 consists of two short profiles 50 mm long. The protective cover set 80 / 150 consists of two longer profiles 150 mm long. Customer specific protective cover profiles are available on request.



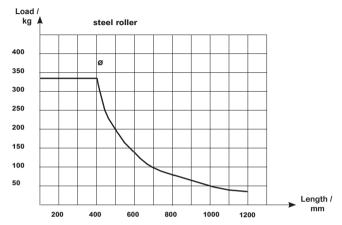
#### 12 Technical Details

## PALETTI

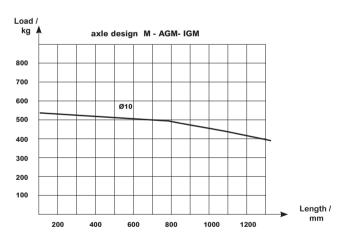
#### **System Components**

The (driven) roller conveyor consists of the roller conveyor profile SP0801N, the roller protective cover (chain drive), conveyor housing and load-bearing roller with chain wheel.

The processing speed averages  $V_{max} = 1.2 \, \text{m/s}$ .



static load-bearing capacity: steel roller



static load-bearing capacity: axle

### Technical Details

The weight per meter of the used roller –  $\emptyset$  50 x 1.5 wall thickness – averages 1.794 kg. The  $\emptyset$  10 mm steel roller is made of 9S20K (steel) and is galvanically zinc-plated and has an internal thread M 6 x 10. The advantages of the used roller are high strength, temperature, and cleaning qualities. The material is also resistant to UV radiation, oil, grease, petrol and other chemicals.







Roller Conveyor Profile

Roller Fixing Profile

Protective Cover Profile

#### **Load-Bearing Capacity**

The diagrams only apply to a static surface load, for a point loading at bearing locations, the surface loading values apply. For middle loading, the values taken have to be multiplied by 0.6.

The load-bearing capacity of the bearings used is 100 kg.

The bearing tolerances in the roller and axle must be added when calculating loadings.




#### Load-Bearing Roller User Conditions


There must always be a minimum of three axles per static load. For middle or two-point loading, the values have to be multiplied by a factor of 0.6. The load-bearing capacity averages 100 kg per roller. The load bearing roller is provided with a chain wheel 1/2" x 5/16" for the fixed drive chain.




#### Paletti catalogs available on https://paletti-group.com/media-center/


















#### Paletti Profilsysteme GmbH & Co. KG

Gewerbepark Meißen 17 D-32423 Minden

+ 49 (5 71) 38 73 03 - 0 sales@paletti-group.com www.paletti-group.com

General terms and conditions: https://paletti-group.com/agb/

#### Concept, Design, Realization and Photos

Every effort has been made to ensure that the information in this product overview is accurate at the time of issues. Nevertheless Paletti cannot accept liability in respect of any errors or omissions herein. Reproduction, including extracts, is permitted only with our written consent. Changes, in the sense of technical improvements, reserved.

© 2023 Paletti Profilsysteme GmbH & Co. KG

